



# Powermax SYNC<sup>®</sup> series

Professional air plasma systems from 65–105 amps







A dramatically simplified consumable platform combined with advanced torch communication for automated setup makes Hypertherm's new Powermax65/85/105 SYNC<sup>®</sup> plasma systems the smarter choice for any cutting or gouging application.



### Easy to use

- Easy to identify single-piece cartridge consumables are color coded by process to eliminate parts mix-up and simplify consumable inventory management.
- New SmartSYNC<sup>™</sup> torches with the Hypertherm cartridge automatically set the correct amperage and operating mode, eliminating setup errors.
- End of life detection lets the operator know when it's time to change the cartridge.
- Less operator fatigue when using hand torches with our new flexible lead. The lead has the same robustness of our previous lead jacket material.

### **Minimizes operating costs**

- Simplified operation minimizes downtime, troubleshooting, waste and training time.
- Advanced cartridge consumable design provides up to twice the life for hand cutting and improved quality over life in mechanized setups compared to standard consumables.
- Access cartridge data for performance tracking, analyzing usage patterns.

	Powermax65 SYNC		Powermax85 SYNC		Powermax105 SYNC		
Capacity	Thickness	Cut speed	Thickness	Cut speed	Thickness	Cut speed	
	Cutting						
Recommended	3/4"	20 ipm	1"	20 ipm	1-1/4"	20 ipm	
	1"	10 ipm	1-1/4"	10 ipm	1-1/2"	10 ipm	
Severance	1-1/4"	5 ipm	1-1/2"	5 ipm	2"	5 ipm	
Pierce*	5/8"		3/4"		7/8"		
	*Pierce rating for handheld	use or with automatic heigh	it control				
Capacity	Metal removal rate	Groove profile	Metal removal rate	Gouge profile	Metal removal rate	Gouge profile	
	Maximum removal goug	Maximum removal gouging					
Typical gouge	8.8 lbs. per hour	.11" D x .25" W	18.2 lbs. per hour	.14 D x .26 W	19.1 lbs. per hour	.26 D x .24 W	



# Maximize performance

- Tackle a wide range of jobs with easily interchangeable torch styles and application-specific Hypertherm cartridge consumables for various types of cutting and gouging.
- Reduce training time with simplified set up and consistent performance.
- Time-saving torch controls allow the operator to adjust the amperage on the fly and change consumables and applications without returning to the power supply.

### Industry-leading reliability

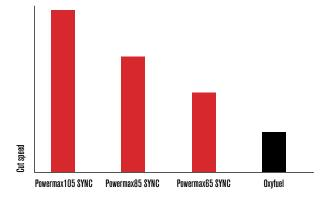
- SmartSYNC<sup>™</sup> torches are engineered for rugged, industrial environments.
- SpringStart<sup>™</sup> technology ensures consistent starting and a more reliable torch.
- Industry-leading reliability reduces production downtime.



# **Specifications**

	Powermax65 SYNC®	Powermax85 SYNC®	Powermax105 SYNC®
Input voltages	200–480 V, 1-PH, 50/60 Hz	200–480 V, 1-PH, 50/60 Hz	200-600 V, 3-PH, 50/60 Hz
	200–600 V, 3-PH, 50/60 Hz	200-600 V, 3-PH, 50/60 Hz	
Kilowatt output	9 kW	12.2 kW	16.8 kW
Input current	200/208/240/480 V,	200/208/240/480,	200/208/240/480/600 V,
	1-PH 52/50/44/22 A @ 9 kW	1-PH 70/68/58/29 A @ 12.2 kW	3-PH 58/56/49/25/22 A @ 16.8 kW
	200/208/240/480/600 V,	200/208/240/480/600 V,	
	3-PH 32/31/27/13/13 A @ 9 kW	3-PH 42/40/35/18/17 A @ 12.2 KW	
Output current	20-65 A	25–85 A	30–105 A
Rated output voltage	139 VDC	143 VDC	160 VDC
Duty cycle @ 104° F	50% @ 65 A, 230-600 V, 1/3-PH	60% @ 85 A, 230-600 V, 3-PH	70% @ 105 A, 240 V, 3-PH
	40% @ 65 A, 200-208 V, 1/3-PH 100% @ 46 A, 230-600 V, 1/3-PH	60% @ 85 A, 480 V, 1-PH 50% @ 85 A 240 V. 1-PH	80% @ 105 A, 480-600 V, 3-PH 100% @ 94 A, 480-600 V, 3-PH
	100% @ 40 A, 230-600 V, 173-PH	50% @ 85 A 240 V, 1-PH 50% @ 85 A, 200-208 V, 3-PH	100% @ 88 A, 240 V. 3-PH
		40% @ 85 A, 200-208 V, 1-PH	
		100% @ 66 A, 230-600 V, 1/3-PH	
Open circuit voltage (OCV)	295 VDC	305 VDC	300 VDC
Dimensions with handles	19" D; 9.2" W; 17" H	19" D; 9.2" W; 17" H	23.3" D; 10.8" W; 20.0" H
Weight w/25' torch	61 lbs.	67 lbs.	95 lbs.
Gas supply	Clean, dry, oil-free air or nitrogen	Clean, dry, oil-free air or nitrogen	Clean, dry, oil-free air or nitrogen
Optimum inlet gas pressure	110–120 psi	110–120 psi	110–120 psi
Minimum inlet gas pressure	75 psi	75 psi	80 psi
Recommended inlet gas	Cutting: 450 scfh, 7.5 scfm @ 85 psi	Cutting: 450 scfh, 7.5 scfm @ 85 psi	Cutting: 550 scfh, 91 scfm @ 90 psi
flow rate	Gouging: 450 scfh, 7.5 scfm @ 70 psi	Gouging: 450 scfh, 7.5 scfm @ 70 psi	Gouging: 550 scfh, 91 scfm @ 70 psi
Input power cable length	10'	10'	10'
Power supply type	Inverter – IGBT	Inverter – IGBT	Inverter – IGBT
Engine drive requirement	15 kW for full 65 A output	20 kW for full 85 A output	30 kW for full 105 A output
Certifications	CSA-certified for use in the Americas and Asia, except China	CSA-certified for use in the Americas and Asia, except China	CSA-certified for use in the Americas and Asia, except China
Warranty	Power supplies have a 3-year warranty and torches a 1-year warranty	Power supplies have a 3-year warranty and torches a 1-year warranty	Power supplies have a 3-year warranty and torches a 1-year warranty

# Relative cut performance on 1/2" mild steel



# Ordering information

Below are the standard system configurations, which include a power supply, torch and work cable.

CSA	75° han	ıd torch	75° and 15° hand torch	180° full-length machine torch			180° full- length machine torch and 75° hand torch		
	25'	50'	25'	2	5'	35'	5	0'	35'/25'
Powermax65 SYNC® power supplies			Without remote pendant	With remote pendant	Without remote pendant	Without remote pendant	With remote pendant	Without remote pendant	With remote pendant
Standard power supply	083343	083344	083347						
Power supply with CPC port and voltage divider	083345	083346		083348	083349		083361	083350	083351
Power supply with CPC port, voltage divider and serial port				083352		083375		083376	
Powermax85 SYNC® power supplies			Without remote pendant	With remote pendant	Without remote pendant	Without remote pendant	With remote pendant	Without remote pendant	With remote pendant
Standard power supply	087183	087184	087187						
Power supply with CPC port and voltage divider	087185	087186		087207	087189		087208	087190	087191
Power supply with CPC port, voltage divider and serial port					087192	087218		087219	
Powermax105 SYNC® power supplies			Without remote pendant	With remote pendant	Without remote pendant	Without remote pendant	With remote pendant	Without remote pendant	With remote pendant
Standard power supply	059625	059626	059634						
Power supply with CPC port and voltage divider	059627	059628		059636	059637		059639	059638	059687
Power supply with CPC port, voltage divider and serial port					059684	059762		059763	

# Custom configurations (select power supply, torch, work cable, cartridge, and other components)

# Power supply options

	Standard power supply	Power supply with CPC port and voltage divider	Power supply with CPC port, voltage divider and serial port
Powermax65 SYNC 200-600 V	083371	083372	083373
Powermax85 SYNC 200-600 V	087213	087214	087215
Powermax105 SYNC	059704	059705	059706

### Torch options

	Hand t	torches	Machine torches		Robotic/Mini			Long t	orches	
	75°	15°	180°	180°	90°	45°	2', 45°	2', 90°	4', 45°	4', 90°
15'				059733						
25'	059726	059723	059719	059734	059731	059729			528114	
35'			059720							
50'	059727	059724	059721	059735	059732	059730	528116	528117	528118	528119
75'	059728	059725	059722		059767	059766				

#### **Cable options**

			Control cables			
Cable length	Remote pendant	CNC, spade connector, divided voltage	CNC, spade connector, no divided voltage	CNC, D-sub connector, divided voltage	RS-485 Serial comm, unterminated	RS-485 Serial comm, D-sub
25'	128650	228350	023206	223048	223236	223239
50'	128651	228351	023279	123896	223237	223240
75'	128652					

Work leads	Powermax65 SYNC	Powermax85 SYNC	Powermax105 SYNC				
Ring terminal	Ring terminal						
25'	223200	223209	223284				
50'	223201	223210	223285				
75'	223202	223211	223286				
C-clamp							
25'	223194	223203	223287				
50'	223195	223204	223288				
75'	223196	223205	223289				
Hand clamp	Hand clamp						
25'	223125	223035	223254				
50'	223126	223034	223255				
75'		223033	223256				

#### Hypertherm cartridge options

	Drag cutting	Mechanized/ standoff cutting	Max removal gouging	Max control gouging	Ohmic ring kit
45 A	428927	428925			
65 A	428931	428930	428932	428933	428895*
85 A	428935	428934			420090
105 A	428937	428936	428938	428939	

\*Kit includes three 420580 ohmic ring clips.

### For more information visit: www.hypertherm.com

Hypertherm, Powermax, SYNC, SmartSYNC, Smart Sense, SpringStart, FlushCut, FineCut, and Shaping Possibility are trademarks of Hypertherm, Inc. and may be registered in the United States and/or other countries. All other trademarks are the properties of their respective owners.

Please visit www.hypertherm.com/patents for more details about Hypertherm Associates patent numbers and types.

© 10/2022 Hypertherm, Inc. Revision 1

898060





# Cartridge reader

The cartridge reader works with the Powermax SYNC<sup>\*</sup> cartridge reader app to provide a simple process for reviewing data stored in Hypertherm cartridges. The cartridge reader fits into the cartridge and works with the near-field communication (NFC) antenna of your mobile device to transfer data stored in the cartridge into the app. Data in the app can then be imported into the cartridge excel data analysis tool, or a customer created tool, to analyze performance for starts, transfers, arc-on time, and other valuable cartridge data. Analysis of this data helps customers better understand cartridge utilization and identify operator training opportunities.

528083

### Specialty application cartridge options

	FlushCut™	FineCut® handheld	FineCut® mechanized
30-45 A		428928	428926
65 A	428952		
85 A	428953		
105 A	428954		

